

# Fertility Awareness

Family Planning provides confidential and non-judgemental sexual and reproductive health and education services. Please contact us for further information.

#### familyplanning.org.nz

© Written and produced by Family Planning 2000. Updated October 2008.

### What is Fertility Awareness?

Recognising the signs of fertility in a woman's menstrual cycle.

It can be used to

- understand your own menstrual cycle
- plan a pregnancy
- avoid a pregnancy.

The information in this pamphlet has been written to help you recognise the signs of your fertility.

We strongly recommend that you consult an experienced teacher before using fertility awareness as a method of contraception.

# How reliable is it for preventing pregnancy?

The method can be 98% effective for couples who can easily recognise the fertile phase and use the method correctly. This means that 2 out of 100 couples will get pregnant each year. However, usually 10 to 20 out of 100 couples will get pregnant each year.

This is because

- couples have not been taught correctly
- couples do not understand how to use the method
- couples have sexual intercourse during the fertile time
- in some women it is difficult to recognise the signs of fertility.

### What you need to learn

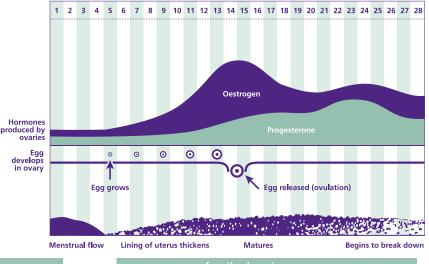
- to understand your menstrual cycle
- how to check your cervical mucus
- how to take your temperature
- how to recognise other signs of your fertile
  phase
- how to use this information to plan or avoid a pregnancy.

# Understanding your menstrual cycle

Oestrogen and progesterone are hormones produced by the ovaries. Oestrogen in the first part of the cycle stimulates development of the lining of the uterus.

Before ovulation oestrogen causes glands in the cervix to produce wet, stretchy, fertile mucus.

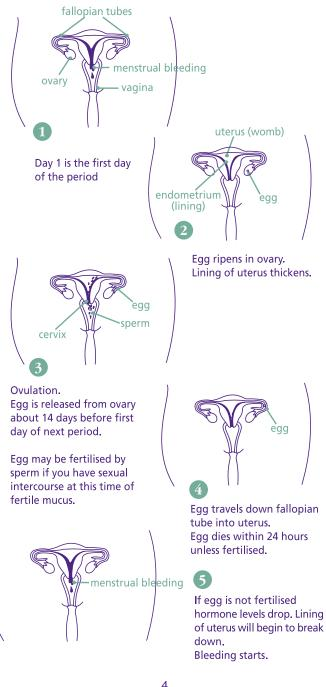
Progesterone is produced after ovulation. It makes the body temperature rise and prepares the lining of the womb for a fertilised egg.

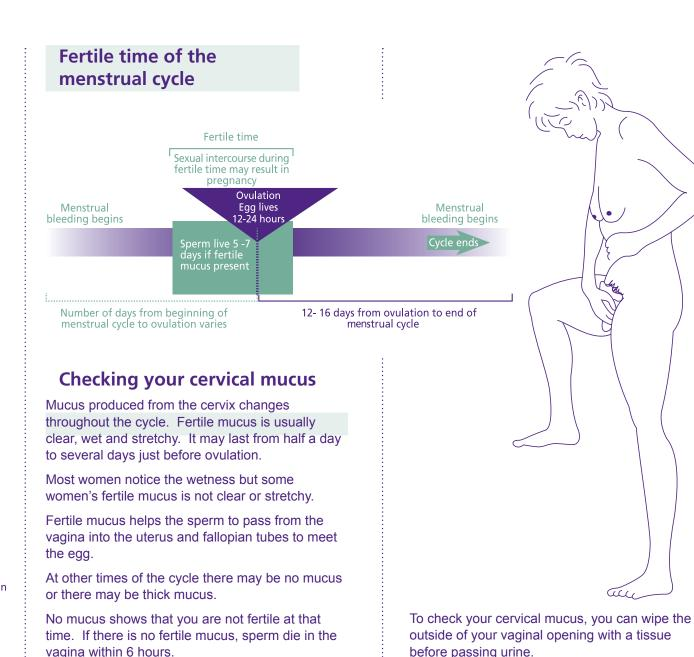


#### amilyplanning.org.r

Fertility Awarene

# Stages of the menstrual cycle





Semen and vaginal lubrication can be confused with cervical mucus.

5.

If there is any mucus you may be fertile.

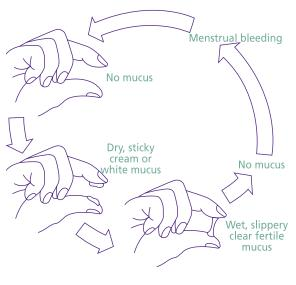
# **Cervical Mucus**

	Non Fertile	Possibly Fertile	Fertile
Is there any mucus on the tissue	No	Yes	Yes
What colour is it?	Nil	Cream or white	Clear
What does it feel like?	Nil	Dry, sticky	Wet, slippery
Does it streto between you fingers		No	Yes



Sperm moves through fertile mucus.

Infertile mucus stops sperm.



### Taking your temperature

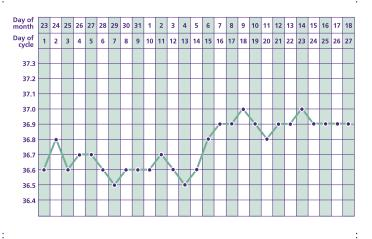
A woman usually ovulates about 14 days before her next period.

After ovulation the temperature rises slightly. This is caused by an increase in the amount of the hormone progesterone which is released after ovulation.

You need to take your temperature as soon as you wake up. Do this before anything else such as having sexual intercourse, going to the toilet, eating, drinking or smoking.

# **Recording your temperature**

Start a new chart on the first day of each period. Place a dot in the centre of the square and then join the dots with a line. When your next period begins, start a new chart.



# **Recognising other signs** of your fertile phase

#### PAIN

Some women feel pain in the area of an ovary when they are ovulating. It is not a sure sign of the exact time of ovulation. The pain can be mild or quite sharp and can last for a few minutes, a few hours or 1 to 2 days.

#### **BLEEDING**

Some women notice a little blood in their mucus at their fertile time. It may be reddish, pink or brown.

# Using this information to plan or avoid a pregnancy

#### **PLANNING A PREGNANCY**

The best time to try for a pregnancy is during the fertile phase of a woman's menstrual cycle. A man is constantly producing sperm and so is always fertile. Once sperm have reached the fertile mucus they can survive for 5 to 7 days.

The most reliable sign that a woman is in her fertile phase is when her mucus is wet, clear and stretchy. This is the best time to have sexual intercourse. Because semen can be confused with fertile mucus, having sexual intercourse on alternate days makes it easier to observe the mucus.

#### **AVOIDING A PREGNANCY**

Do not have sexual intercourse during the fertile phase of your cycle unless you use a condom or diaphragm.

8.

7.

# How do you recognize the beginning of your fertile phase?

#### **CERVICAL MUCUS**

Changes in the cervical mucus signal the beginning of the fertile phase. As soon as you find any mucus you should not have any sexual intercourse. This is because sperm can survive 5 to 7 days in the fertile mucus.

Because it is sometimes difficult to recognise the beginning of the fertile mucus phase, the calculation method is recommended.

#### **CALCULATION METHOD**

Identify the length of your shortest cycle in the last 6 months. Subtract 21 days from the shortest cycle length. For example if your shortest cycle is 27 days, 27 minus 21 equals 6. Even if you have not noticed wetness or a change in your mucus before day 6, you should still think of yourself as fertile from this day.

# How do you recognise the end of your fertile phase?

There are 2 ways

- temperature
- cervical mucus.

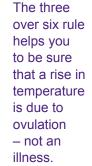
#### **TEMPERATURE**

Your temperature goes up the day after ovulation.

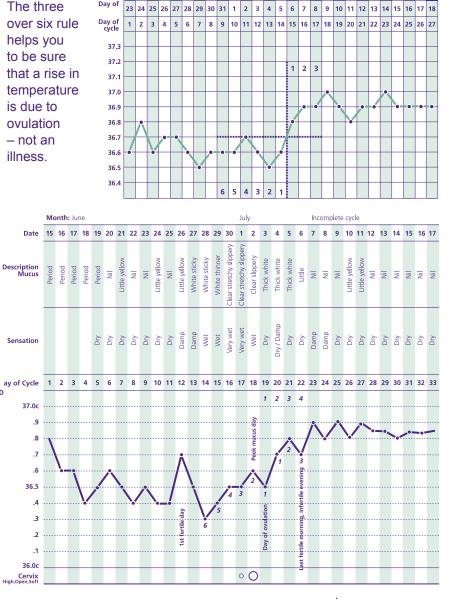
To be sure you will not get pregnant do not have sexual intercourse until the evening after your temperature has been up for 3 mornings in a row.

# The three over six rule

You are past the fertile phase if you have 3 temperature recordings higher than the previous 6 days.



D



#### **CERVICAL MUCUS**

The last day of fertile mucus is often called the 'peak' day. This can only be recognised the day

after it happens when the fertile mucus changes to thick infertile mucus. The eqg is usually released a day after the peak mucus day. You begin the infertile phase on the fourth evening after the peak day. After the egg is released from the ovary it remains fertile for 12 to 24 hours. After this time it is not possible to get pregnant for the rest of that cycle.

While you are learning this method, it is recommended that you do not have sexual intercourse unless you use a condom or a diaphragm.

To find an experienced teacher of this method contact Family Planning or Natural Fertility NZ.

Condoms help protect against sexually transmissible infections.

For more information about Family Planning resources, clinics and health promotion services go to our website, familyplanning.org.nz

11.